Mahindra Holidays & Resorts India Limited

Q3 FY15
Investor Presentation
January 23, 2015



Disclaimer

- This note has been prepared exclusively for the benefit and internal use of the recipient and does not carry any right of reproduction or disclosure. Neither this note nor any of its contents maybe used for any other purpose without the prior written consent of Mahindra Holidays & Resorts India Limited.
- In preparing this note, we have relied upon and assumed, without any independent verification, the accuracy and completeness of all information available from public sources or which was otherwise reviewed by us.
- This note contains certain assumptions, which Mahindra Holidays & Resorts India Limited considers reasonable at this time and our views as of this date and are accordingly subject to change. Computations adopted in this note are indicative and are based on current prevailing market prices and general market sentiment. No representation or warranty is given by Mahindra Holidays & Resorts India Limited as to the achievement or reasonableness or completeness of any idea and/or assumptions.
- This note does not purport to contain all the information that the recipient may require.
 Recipients should not construe any of the contents herein as advice relating to business,
 financial, legal, taxation, or investment matters and are advised to consult their own
 business, financial, legal, taxation and other advisors concerning the company.
- This note does not constitute an offer for sale, or an invitation to subscribe for, or purchase
 equity shares or other assets or securities of the company and the information contained
 herein shall not form the basis of any contract. It is also not meant to be or to constitute any
 offer for any transaction.

Quarter 3 FY15

Quarter mance

Performance



Q3 FY15 Highlights

- Total income at Rs 209.6 Crores vs. Rs 196.4 Crores in Q3'14
- PAT at Rs 23.5 Crores vs. Rs 20.3 Crores in Q3'14
- Diluted EPS at Rs 2.67 vs. Rs 2.31 in Q3'14
- Added 2,928 members during the quarter



Q3 FY15 Business Highlights

Sales Initiatives

- Growth in member referral sales continues
 - ✓ We have been witnessing a growth in contribution of member referral sales to overall sales mix
- Focus on operating at better operational efficiencies
 - ✓ We are emphasizing on lead to sale funnel efficiencies
- Efforts to increase International operations
- Improvement in modus operandi of channel partners
 - √ Resulted in higher per partner productivity

Marketing/Digital Innovation/Brand in action

- Awards received -
 - ✓ Received "Mumbai's Hot 50 Brands" by Hindustan Times and Paul Writer
 - ✓ Club Mahindra was selected as a "Superbrand" for 2014-15
- Efforts in Digital Marketing gaining Momentum
 - ✓ The new initiative on Facebook "Visual Grammar for Social Media" received the Designomics award
- Unveiled Teddy Travelogues, India's first travel e-magazine for kids with Tisca Chopra
 - ✓ The initiative was well covered by Mumbai Times and well received as well
- The print & radio advertisements highlighting offers on taking Club Mahindra membership have been well-received

Results



Summary of Results

Key indicators (no.)	Q3 FY15	Q2 FY15	Q3 FY14	YOY	FY14
New VO Members - added	2,928	2,912	2,119	38%	12,100
Cumulative Members	~178 K	~175K	~167 K	-	~170K

Key indicators	Q3 FY15	Q2 FY15	Q3 FY14	YOY	FY14
Income	20,955	20,018	19,639	6.7%	79,893
Expenses	17,527	16,277	16,584	5.7%	65,751
PBT	3,428	3,741	3,055	12.2%	14,142
PAT	2,347	2,472	2,031	15.6%	9,453



Income Break-up

Total Income	Q3 FY15	Q2 FY15	Q3 FY14	YoY	FY14
Income from sale of VO	11,957	10,738	11,642	2.7%	48,260
ASF	3,912	4,054	3,402	15.0%	13,273
Resort Income	3,547	3,010	2,979	19.1%	10,816
Others	1,235	2,023	922	34.0%	5,403
Operating Income	20,651	19,825	18,945	9.0%	77,752
Non operating income	304	193	694	-56.2%	2,141
Total Income	20,955	20,018	19,639	6.7%	79,893



Resort Details

Including Indian subsidia	aries	Q3 FY15	Q2 FY15	Q3 FY14	YoY	FY14
No of Resorts		41	40	41	0.0%	40
No of Rooms		2,515	2,451	2,430	3.5%	2,407
Occupancy %		84%	76%	85%	-1.5%	83%
ARR (in Rs)		4,642	3,774	4,406	5.4%	4,109

Resort Income Stand alone	Q3 FY15	Q2 FY15	Q3 FY14	YoY	FY14
Room	433	379	185	134.1%	1,072
F&B	2,321	1,977	2,048	13.3%	7,050
Holiday Activity & Others	793	654	746	6.3%	2,694
Total	3,547	3,010	2,979	19.1%	<mark>10,8</mark> 16



Profit & Loss Statement*

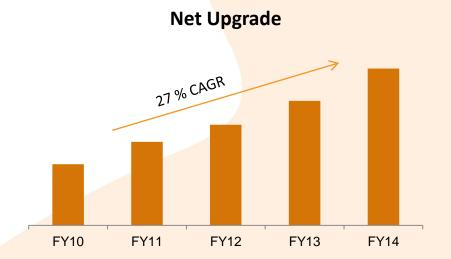
		Year Ended		
Particulars	Q3 FY15	Q2 FY15	Q3 FY14	FY 14
Income from operations	20,651	19,825	18,945	77,752
Non-operating income	304	193	694	2,141
Total income	20,955	20,018	19,639	79,893
Employee expenses	4,241	4,017	4,354	17,416
Sales & Marketing expenses	4,167	3,768	5,177	19,150
Depreciation	1,568	1,726	1,001	3,803
Other expenses	7,551	6,766	6,052	25,382
Total expenditure	17,527	16,277	16,584	65,751
PBT	3,428	3,741	3,055	14,142
PAT	2,347	2,472	2,031	9,453

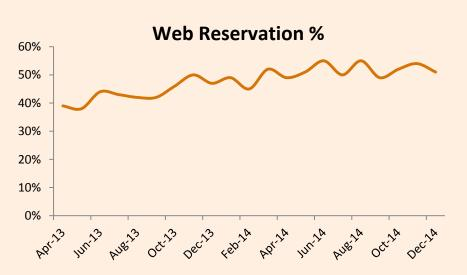
^{*} Standalone

Customer Delichi

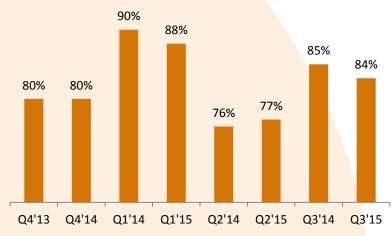


Customer delight at every touch point





Occupancy %



- During Q3FY15, 83% of members who demanded a holiday ended up holidaying with us at least once.
- Additionally, regular sample checks reveal that over 74% of them got their first choice of holiday.
- ✓ Resort Occupancy at 83% in Q3FY15
- ✓ Web penetration at 51 % in Q3FY15
- ✓ Steady Customer as Promoter Scores.

Thank you

Contact Information

investors@mahindraholidays.com

www.clubmahindra.com

Corporate Office: Mahindra Towers, 1st Floor, 'A' Wing, Dr. G.M. Bhosle Marg, P.K. Kurne Chowk, Worli, Mumbai – 400 0018.

t: +91 22 3368 4722 f: +91 22 33684721

Registered Office: Mahindra Towers, 2nd Floor, 17/18 Patullos Road, Chennai – 600 002.

t: +91 44 3988 1000 f: +91 44 3027 7778

CIN: L55101TN1996PLC036595